

THE FRENCH TOUCH

THE CUSTOMER EXPERIENCE: AWAKENING THE SENSES

In JVD's hospitality universe, accessories make each room unique and transform a hotel stay into an experience in and of itself.

Every day, we innovate to provide hotel guests with accessories that combine functionality, technology, safety and ergonomics.

JVD's Hotels accessories have become musts





at hotels around the world.

Discover:
THE HOTEL
EXPERIENCE



Without natural lighting, getting ready in a bathroom is never an easy feat. Our range of mirrors was designed to simplify your guests' lives.





SILENCE IS GOLDEN

Our minibars are 100% silent to guarantee absolute comfort for our users. Powerful yet quiet, your guests will forget they're even there.









SMELL THE DIFFERENCE

Olfactory marketing has got past its early days, and the importance of a place's scent has been well established. In your hotel's foyer or its common areas, or for a gentle wake-up with Sensorwake, treat your guests to a unique experience.



TOUCH ON SIMPLICITY

Our easy to use hair dryers simplify your guests' daily routines with a feeling of robustness and gentleness in handling, a concentration of technology and a design which leaves no one indifferent.





FOR EVERY TASTE

For a cup of tea on arriving in the room after hours on a plane or a quick coffee before jumping on the subway, discover our trays, kettles and espresso machines suited to any wish, any moment and any style.



At JVD, there is no room for boredom. We are proud to present our catalogue of 2020 collections to you, just brimming with new items: JVD does not believe in simply copying and pasting! Our team have been working tirelessly in Nantes, Singapore, Alicante and Mexico to offer you and your customers enhanced well-being.

User comfort is our priority. With our products, we celebrate the "French touch" (French-style hospitality). Our hotel collection focuses the customer experience on the five senses so that a hotel stay can become a sensory experience synonymous with well-being. You will find those promises of poetry as you flip through this catalogue. Light, reduced noise, ergonomics and more; our accessories innovate to satiate the senses.

Innovation at JVD is also aimed at sustainability. Each product in this catalogue was designed to last and to be recycled, and all our manufacturing processes are carefully considered in order to reduce their impact on the planet. Because JVD is an engaged company, now more than ever.

Our team has expanded to include new people and new expertise so that we can continue on our trajectory and always satisfy you. JVD's products are designed for you, and thanks to you, we are able to enhance them. We are here to listen to you so we can understand your needs. We also hope to surprise you with our 2020 collection.

Thank you for trusting us with your business.

Thierry Launois, JVD CEO

INNOVATION IN THE SERVICE OF WELL-BEING

The strength of JVD resides in our provision of accessories adorning hotel rooms around the world for more than 30 years. JVD accessories help to personalize hotel rooms, giving them the final touch to ensure guests' well-being. Accessories are what truly make a difference.

VALUES AND TALENT

JVD Americas



KNOW-HOW

Backed by 35 years of experience, our teams have fully mastered the design and manufacturing processes. Our teams conceive, design, manufacture and rigorously test our products. From receipt of the smallest component to customer service, our solid industrial processes guarantee the quality you have come to expect from JVD. We want to provide all our clients with the best possible service and to offer everyone products which are useful, ecological, practical and attractive.



• JVD France

JVD España

•••••

JVD China

JVD Asia

THE JVD GROUP HAS OPERATIONS AROUND THE WORLD THANKS TO LOCATIONS IN EUROPE, ASIA AND THE AMERICAS.





RESPONSIBILITY

In an era when planned obsolescence has become the norm, JVD is committed to providing sustainable products to our clients. We are convinced that the strategy of today should be to improve the strategy of tomorrow. Between design, manufacturing, transport, use, customer service and recycling, each step in JVD's production of our accessories is organized down to the smallest details so as to conserve resources. All the employees at JVD now are driven by a commitment to our planet's future.







INNOVATION

Our power of innovation is enriched by 35 years of expertise on our R&D team and by our partnerships. Our in-house R&D team continuously develops new solutions to put innovation to work for user well-being. Over the years, our research office has worked with the biggest names and fresh talent from French industry to create enhanced-performance hygiene and hotel equipment and accessories. The result of three years of internal research, followed by close collaboration with future users, Hygiaconnect is the embodiment of JVD's innovativeness. With the rapid advancement of smart cleaning, JVD is inventing the hygiene of tomorrow, today.



OUR HISTORY

1984	1988	1991	1997	1999	2006	2007	2015	2018
	•	•	•	•	•	•	•	
Creation of JVD	JVD develops its first hand dryer and becomes a manufacturer	JVD develops its hair hair dryer	JVD creates its own Engineering Department	Creation of JVD Asia subsidiary in Singapore	JVD creates its own integrated design service	Creation of JVD España subsidiary in Spain	Creation of JVD Americas in Mexico	Launch of Hygiaconnect, the world's leading smart hygiene platform

COMMITMENT TO RESPONSIBILITY

Eco-responsibility has become one of JVD's pillars in recent years. The company's commitment on this subject only grows stronger every day and now concerns each of its different levels. JVD is dedicated to the idea of transmission and makes it a point of honour to play an active role in an ecological transition which looks out for everyone's well-being.



BORN TO BE GREEN

You might think we're mad but, if our products lasted 20 years without you having to replace them, we would be thrilled! At JVD, we design quality products meant to withstand the test of time.



1

WORKING AND PRESERVING

We are convinced that the strategy of today should be to improve the future of tomorrow. All the teams at JVD strive actively to think of everything and to make a real difference. From design to manufacturing, transport to use and customer service to recycling, we know that each detail counts.



2

ECO-DESIGN

Kettles which come in smaller sizes help to reduce water usage, minibars fitted with a heat absorption system which generates no greenhouse gases, and trays made of FSC certified wood (from sustainably managed forests).



CONTENTS

RAW MATERIALS AND PARTNERS

Whenever possible, we prioritize partners located as close as possible to our production unit so as to reduce the environmental impact of our transport.

For years, we have been striving to ensure that expertise endures and so encourage our suppliers' capacity for innovation. Out of concern for our social impact, we work with associations from the social and solidarity economy.



MANUFACTURING

All our waste is sorted and collected before being sent to a treatment and recycling centre. For example, we reuse our suppliers' cardboard boxes for our shipments, and we grind used paper and then use it as wedges for our shipped products. What about the rest? It is recycled or reused by other companies in the region!



LOGISTICS

Our packaging is designed with a twofold objective: to protect the integrity of the transported goods and to serve as an installation diagram. These simple, sensible optimizations further reduce our carbon footprint.



COMBATING PLANNED OBSOLESCENCE

At JVD, our products are designed and tested to be repairable and to repair them. Our appliances' spare parts are available for 10 years. Quality products meant to work and be used for the long term.

P.8 > P.17

HAIR DRYERS

P.18 > P.24

MIRRORS

P.25 > P.30

BATHROOM ACCESSORIES

P.25 > P.33

MINIBARS

P.34 > P.37

SAFES

P.38 > P.48

WELCOME TRAYS

P.49 > P.58

ROOM **ACCESSORIES**

P.59 > P.63

COMMON AREAS

P.64 > P.65

THE COLLECTIONS



HAIR DRYERS

CHOOSING THE RIGHT

HAIR DRYER



AN ESSENTIAL ACCESSORY

Long obligatory at 4-star and higher hotels, hair dryers are now becoming increasingly crucial for any hotel. According to a study by the CMHF (Committee for the Modernization of French Hotels), hair dryers are appreciated by more than 2/3 of the surveyed guests. They are the bathroom accessory which guests miss the most when not available.

Additionally, the CMHF revealed that: "Guests, particularly female guests, are very fond of them. It means they do not have to bring their own, which is necessarily impractical when travelling."

APPRECIATED

BY MORE THAN 2/3 OF SURVEYED GUESTS

CONSTRAINTS SPECIFIC TO HOTELS

A hotel's hair dryers are not subject to the same constraints as hair dryers marketed to the general public.

Outside the strict standards which must be met, hotel hair dryers may sometimes be used in unintended ways (theft, to dry clothes, shoes, etc.).

And so they should be designed to limit those uses (e.g. JVD LighTouch handle, timer, anti-theft protection, etc.). They should also fit stylishly into bathrooms by means of a dedicated support which can also be used to offer shaver sockets suitable for an international clientele.

DESIGNED TO LIMIT UNINTENDED USES

A QUESTION OF POWER?

Contrary to preconceptions, the choice of a hair dryer is not a question of power. Although power can be a good indicator, some appliances are designed to yield a superior quality of drying despite having less power and so using less energy. In addition, very hot, powerful drying is not suitable to all hair types. As a result, it is important to offer solutions to guests which allow them to adjust the speed and heat of the hair dryer.

SOLUTIONS

WHICH ALLOW GUESTS TO ADJUST THE SPEED AND HEAT OF THE HAIR DRYER.



IONIZER - IONIZING SYSTEM

Some hair dryers include an ionizing system. The generated ions neutralize the static electricity that can appear on hair while drying it.

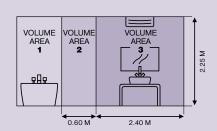
This lower temperature system greatly improves the speed of drying.

THE GENERATED IONS

NEUTRALIZE STATIC ELECTRICITY

VOLUME AREA 2? VOLUME AREA 3?

To protect your guests against the risk of electrocution, standard NF C 15-100 defines the required distance between electrical appliances and the main water tap (bathtub or shower). Only hair dryers with hoses can be installed close to them (volume area 2). All other devices must be installed as well as possible in volume area 3.



RANGES

HAIR DRYERS

With their modern design, innovative technology, and classic or hose format, our broad range of hair dryers is suited to any environment, any universe and any bathroom.

- 6 drying settings
- Ionizing system
- Compact
- Integrated wall support

ON/OFF RANGE

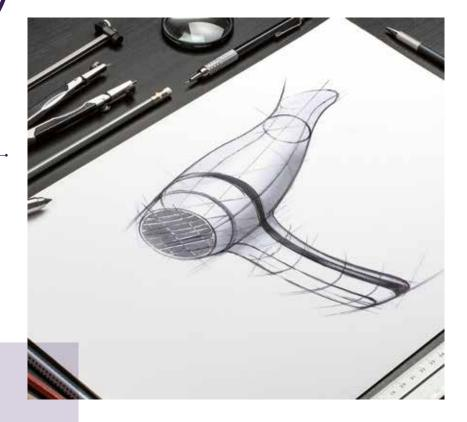
An on/off button and more classic design mean there are no surprises here. The hair dryers in this range make guests feel like they're home.

LIGHTOUCH RANGE

A unique modern design,

dynamic forms, and a wide selection of colours and powers make the products in the LighTouch range musts in the world of hotels.

- Patented LighTouch® handle
- Ionizing system
- Large colour palette
- Broad range of suitable wall supports
- 6 drying settings



LIGHTOUCH HANDLE

The LighTouch handle is a concentration of technological innovation. It switches the hair dryer on by simply gripping it. For a feeling of robustness and gentleness, discover the hair dryers in our LighTouch range.

LIGHTOUCH RANGE: ALTEO, BRITTONY, CLIPPER AND EDEN



HOSE RANGE

A must for any environment with significant electrical safety constraints, this range successfully combines a timeless design with compact dimensions to make a place for itself in any bathroom.

- Safety
- Comfort

LIGHTOUCH® RANGE

HAIR DRYERS





The LighTouch range was designed to respond specifically to how hair dryers are used in hotels. The patented handle has already won over thousands of hotels around the world. The many different options in terms of power, colour and support ensure that we have the right solution for any environment.



ALTEO PLUGS







ALTEO SUPPORTS



REF 8 22 1175 REF 8 22 1178 Alteo 1875 W + base support Alteo 1875 W + support with single voltage shaver socket REF 8 22 1176 REF 8 22 1179 Alteo 1875 W + support with dual voltage shaver socket REF 8 22 1177 REF 8 22 1180

1 Can be installed in volume area 2 if the cable is not locked in place by a support.

* Except Alteo Metal Grey: 1800 W

PRODUCT ADVANTAGES

- 1875 W power*
- Patented LighTouch® handle which switches on by simply picking it up
- Fitted with an ionizing system

CHARACTERISTICS

- Power supply: 230 V 50/60 Hz
- 6 drying settings Air flow: 70 & 115 m³/hr
- 3 temperatures (including cold) - Removable rear filter
- IP21
- Alteo Plugs: volume area 21
- Alteo Supports: volume area 3
- Class II
- 2 year warranty

Dimensions:

- Alteo Plugs:
- 205 (H) x 245 (L) x 84 (D) mm
- Alteo Supports:
- 258 (H) x 227 (L) x 100 (D) mm
- Twist cord (folded / unfolded): 700 / 2050 mm

BRITTONY PLUGS



PRODUCT ADVANTAGES

• Patented LighTouch® handle which switches on by simply

· Fitted with an ionizing system

• 1600 W power

picking it up

- 6 drying settings: Air flow: $70 \& 95 \text{ m}^3/\text{hr}$

- Class II - 2 year warranty

Dimensions: - Brittony Plugs:

- Removable rear filter

CHARACTERISTICS - Power supply: 230 V - 50/60 Hz

3 temperatures (including cold)

- Brittony Plugs: volume area 21 - Brittony Supports: volume area 3

196 (H) x 210 (L) x 75 (D) mm - Brittony Supports: 240 (H) x 110 (L) x 139 (D) mm - Brittony Frontal Supports: 220 (H) x 182 (L) x 86 (D) mm

- Twist cord (folded / unfolded): 700 / 2050 mm









REF 8 22 1047 Brittony Black 1600 W + plug



REF 8 22 1046 Brittony White 1600 W + plug

BRITTONY SUPPORTS



+ plug

Brittony 1600 W + base support

O White

Black

REF 8 22 1181

REF 8 22 1183



Brittony 1600 W + Base support with switch

REF 8 22 1182

REF 8 22 1184



Brittony 1600 W + Front base support O White

Black

REF 8 22 1185

REF 8 22 1188



Brittony 1600 W

+ Frontal support with single voltage shaver socket

REF 8 22 1186

REF 8 22 1189



Brittony 1600 W

+ Frontal support with dual voltage shaver socket

REF 8 22 1187

REF 8 22 1190

1 Can be installed in volume area 2 if the cable is not locked in place by a support.

LIGHTOUCH® RANGE













O White

REF 8 22 1191 Clipper II White 1400 W + plug

Black

CLIPPER II SUPPORTS



_	Clipper II 1400 W + Base support	REF	8 22 1195	REF 8 22 1201
	Clipper II 1400 W + Base support with switch	REF	8 22 1196	REF 8 22 1202
	Clipper II 1400 W + Support with single voltage shaver socket	REF	8 22 1197	REF 8 22 1203
_	Clipper II 1400 W + Support with dual voltage shaver socket	REF	8 22 1198	REF 8 22 1204
	Clipper II 1400 W + Support with single voltage socket and switch	REF	8 22 1199	REF 8 22 1205
	Clipper II 1400 W + Support with dual voltage shaver socket and switch	REF	8 22 1200	REF 8 22 1206



		O White	Black
_	Clipper II 1400 W + Front base support	REF 8 22 1207	REF 8 22 1210
	Clipper II 1400 W + Frontal support with single voltage shaver socket	REF 8 22 1208	REF 8 22 1211
	Clipper II 1400 W + Frontal support with dual voltage shaver socket	REF 8 22 1209	REF 8 22 1212

PRODUCT ADVANTAGES

- Patented LighTouch® handle which switches on by simply picking it up
- Integrated concentrator nozzle
- · Fitted with an ionizing system

CHARACTERISTICS

- Power: 1400 W
- Power supply: 230 V 50/60 Hz
- 6 drying settings:
- Air flow: $70 \& 95 \text{ m}^3/\text{hr}$
- 3 temperatures (including cold)
- Removable rear filter
- Clipper II Plugs: volume area 21
- Clipper II Supports: volume area 3
- Class II
- 2 year warranty

Dimensions:

- Clipper II Plugs: 190 (H) x 186 (L) x 80 (D) mm
- Clipper II Supports: 245 (H) x 205 (L) x 139 (D) mm
- Clipper II Frontal Supports:
- 220 (H) x 182 (L) x 83 (D) mm
- Twist cord (folded / unfolded): 740 / 2250 mm

EDEN













REF 8 22 1069 Eden Black 1200 W + plug

PRODUCT ADVANTAGES

- Patented LighTouch® handle
- · Activates when picked up
- Integrated concentrator nozzle

CHARACTERISTICS

- Power: 1200 W
- Power supply: 230 V 50 Hz
- 3 drying settings (including cold)
- Air flow: 35 & 60 m³/hr
- Eden Plugs: volume area 21
- Eden Supports: volume area 3
- Class II
- 2 year warranty

Dimensions:

- Eden Plugs: 190 (H) x 150 (L) x 70 (D) mm
- Eden Supports: 190 (H) x 150 (L) x 100 (D) mm - Twist cord (folded / unfolded): 700 / 2400 mm
- 1 Can be installed in volume area 2 if the cable is not locked in place by a support.

ON/OFF RANGE

HAIR DRYERS



An on/off button and more classic design mean there are no surprises here. The hair dryers in this range make guests feel like they're home.



CALISTO



PRODUCT ADVANTAGES

- Very long life (digital / brushless motor)
- Power: 2000 W
- · Fitted with an ionizing system

CHARACTERISTICS

- Power supply: 230 V 50/60 Hz
- 6 drying settings: Air flow: 55 & 85 m³/hr
- 3 temperatures
- A button for the cold position
- Removable rear filter
- IP20
- Class II
- Volume area 2^{1}
- 3 year warranty
- Dim. : 264 (L) x 266 (H) x 90 (D) mm
- Straight cord length: 2270 mm

IBIZA



REF **8 22 1367** Ibiza Matte Black 1875 W + plug

PRODUCT ADVANTAGES

- Power: 1875 W
- 6 drying settings
- Fitted with an ionizing system

CHARACTERISTICS

- Power supply: 230 V 50/60 Hz
- 6 drying settings:
- Air flow: 80 & 100 m³/hr
- 3 temperatures
- A button for the cold position
- AC motor
- Straight cord
- IP20
- Volume area 21
- Class II
- 2 year warranty
- Dim. : 205 (H) x 266 (L) x 90 (D) mm
- Straight cord length: 2210 mm

1 Can be installed in volume area 2 if the cable is not locked in place by a support.

ON/OFF RANGE

IR DRYERS



LINEO





PRODUCT ADVANTAGES

- Foldable
- Power: 1600 W
- · 6 drying settings
- · Fitted with an ionizing system

CHARACTERISTICS

- Power supply: 230 V 50/60 Hz
- 6 drying settings:
- Air flow: 55 & 75 m³/hr
- 3 temperatures
- A button for the cold position
- Removable rear filter
- IP20
- Volume area 21
- Class II
- 2 year warranty

Dimensions:

- Unfolded: 240 (L) x 280 (H) x 85 (D) mm
- Folded: 240 (L) x 130 (H) x 85 (D) mm
- Twist cord (folded / unfolded): 700 / 3230 mm

PICCOLO SUPPORT









REF 8 22 936 Piccolo support Dual voltage



PRODUCT ADVANTAGES

- Compact
- Power: 1200 W

CHARACTERISTICS

- Power supply: 230 V 115 V 50/60 Hz
- 2 drying settings:
- Air flow: 45 & 70 m³/hr
- IP20
- Piccolo Plugs: volume area 3
- Class II
- 2 year warranty

Dimensions:

- Piccolo Supports: 145 (L) x 212 (H) x 86 (D) mm
- Twist cord (folded / unfolded): 390 / 1430 mm

PAGGIO







RFF 8 22 284 Paggio White Base

> REF 8 22 248 Paggio Ivory Base

COMPACT

PRODUCT ADVANTAGES

- Power: 1250 W
- Left or right position
- · Compact (can be installed in a drawer)

- Power supply: 230 V 50 Hz
- 2 drying settings: Air flow: 38 & 76 m³/hr
- Class II
- IP21
- Volume area 3
- 2 year warranty
- Dim.: 120 (L) x 180 (H) x 90 (D) mm
- Twist cord (folded / unfolded): 500 / 2220 mm

HAIR DRYE

HAIR DRYER + UNIVERSAL SUPPORT PACK









	O White	Black
- Alteo + Universal support 1875 W	REF 8 22 1627	REF 8 22 1626
Clipper + Universal support 1400 W	REF 8 22 1629	REF 8 22 1628
Ibiza + Universal support 1875 W	REF 8 22 1631	REF 8 22 1630
Calisto + Universal support 2000 W		REF 8 22 1632

PRODUCT ADVANTAGES

- Pre-wired for quick installation
- Pivots 180°
- · Made in France

CHARACTERISTICS

- Colours: Black or White
- Material: ABS
- Support dim.: 45 (H) x 100 (L) x 185 (D) mm

ALTEO / CLIPPER / IBIZA: 2 year warranty

CALISTO: 3 year warranty

CHROME ANTI-THEFT WALL SUPPORT



	Chrome
Support for Alteo	REF 8 66 950
Support for Brittony	REF 8 66 951
Support for Clipper II	REF 8 66 951
Support for Ibiza	REF 8 66 950
Support for Eden	REF 8 66 1270

PRODUCT ADVANTAGES

• 2-in-1: anti-theft solution + support. Possibility of locking the power cord to the chrome wall support

CHARACTERISTICS

- Colour: Chrome
- Material: zinc and plastic alloy 8 66 950 & 8 66 951:

- Dim. : 127 (L) x 90 (W) x 55 (H) mm

8 66 1270:

- Dim. : 105 (L) x 73 (W) x 55 (H) mm

8 66 950:

- Inner diameter of: 75 mm

8 66 951:

- Inner diameter of: 68 mm

8 66 1270:

- Inner diameter of: 58 mm

HAIR DRYER BAG



Black Hair dryer bag REF 2 50 2370

PRODUCT ADVANTAGES

- Compatible with all JVD hair dryers
- Double looped drawstring closes by simply pulling on it

- Colour: Black
- Exterior finish: velvet
- Dim.: 330 (H) x 270 (L) mm

HOSE RANGE

HAIR DRYERS





A must for any environment with significant electrical safety constraints (volume area 2). This range successfully combines a timeless design with compact dimensions to make a place for itself in any bathroom.



CARAÏBE







PRODUCT ADVANTAGES

- The most compact on the market
- The highest IP rating on the market
- · Patented handle to simplify styling

CHARACTERISTICS

- Power: 1000 W
- Power supply: 230 V 50 Hz Air flow: 80 m³/hr
- IP44 / IP43 (plug version)
- Installable in volume area 2 or 3 (plug version)
- Class II
- Optional 15 minute safety timer
- 3 year warranty

Dimensions:

- Main body:
- 140 (L) x 230 (H) x 150 (D) mm
- Hose:
- Length: 45 cm, extendable to 135 cm
- Outer diameter: 40 mm
- Inner diameter: 33 mm



RFF 8 22 278 Caraïbe Base White

REF 8 22 343 Caraïbe Base White + timer



REF 8 22 294 Caraïbe White with single voltage shaver socket

REF 8 22 344

Caraïbe White with single voltage shaver socket

+ timer



PRACTICAL HOSE PIVOTS IN EVERY DIRECTION



COMFORT PATENTED DIFFUSER FOR IMPROVED DRYING



MIRRORS



MIRRORS

Our mirrors are the result of a special alchemy melding innovation, performance and design. They invite guests to enjoy a unique experience with complete simplicity.

NO ELECTRICAL CONNECTION **REQUIRED**


Our Cosmos, Galaxy and Eclips mirrors run on a lithium battery and a 3 minute auto off system ensuring longevity of 3 to 5 years. Offering complete electrical safety, they can be installed in any volume area of the bathroom.

TILTABLE **TO ANY ANGLE**

Thanks to their double or triple rotational axis, our mirrors offer your guests the best possible reflection.

DESIGNED AND MADE IN FRANCE

Concocted by our Design Department specifically for use in hotel bathrooms, our illuminated mirrors are made in Nantes (France).



A WORD **FROM** THE DESIGNER

Mirrors invite us to enter a new dimension. The magnifying function of a mirror allows us to enter into a universe where everything is bigger. I wanted this voyage to take us even further, so I drew inspiration from flying saucers in designing this mirror. I added a revolutionary battery operated "motor", unique on the market. I structured the whole thing around a chrome base, to which I added a ring of light like the ones around Saturn. And lastly, I added an almost magical capacitive switch.

Jean-Guy de Russé

ECO-RESPONSIBLE

Our illuminated mirrors are fitted with LED lighting to maximize their lifespan without having to change the bulbs and to reduce their energy consumption.

COSMOS BATTERY OPERATED







Tubular chrome brass arm REF **8 66 1304**

REF 8 66 1136

Cosmos Illuminated Chrome Tubular chrome brass arm

Cosmos Illuminated Black



REF **8 66 1305**Cosmos Illuminated Chrome Flat chrome brass arm

PRODUCT ADVANTAGES



LED lighting all round the mirror



Magnifying reflection x5



No electrical connection required

CHARACTERISTICS

- Runs on a standard (LR20 (D) / 3.6 V) lithium battery (included)
- Activated by a sensory system
- Timer: 3 minutes
- Battery life: ~3 years, depending on use
- Magnifying reflection x5
- 2 arm versions available:
- Tubular chrome brass: 4 mobile joints
- Flat chrome brass: 3 mobile joints
- 2 year warranty
- Dim. (flat arm):

225 (L) x 225 (H) x 100/240 (D) mm

- Dim. (tubular arm):


255 (L) x 290 (H) x 100/350 (D) mm

- Mirror diameter: 225 mm



GALAXY BATTERY OPERATED





REF 8 66 964 Galaxy Illuminated Black Flat chrome brass arm REF 8 66 768 Galaxy Illuminated Black Tubular chrome brass arm

REF 8 66 986 Galaxy Desktop

PRODUCT ADVANTAGES



Double LED lighting



Magnifying reflection x3




No electrical connection required

- Runs on a standard (LR20 (D) / 3.6 V) lithium battery (included)
- Activated by a sensory system
- Timer: 3 minutes
- Battery life: ~3 years, depending on use
- Magnifying reflection x3
- 2 arm versions available:
- Tubular chrome brass: 4 mobile joints
- Flat chrome brass: 3 mobile joints
- 2 year warranty
- Dim. (flat arm): 200 (L) x 220 (H) x 90/230 (D) mm
- Dim. (tubular arm):
- 200 (L) x 290 (H) x 65/330 (D) mm
- Surface of mirror: 200 x 200 mm

ECLIPS BATTERY OPERATED







REF 8 66 965

Eclips Illuminated Square Black Flat chrome brass arm

REF 8 66 610

Eclips Illuminated Square Black Tubular chrome brass arm

REF 8 66 966

Eclips Basic Square Black Flat chrome brass arm

REF 8 66 609

Eclips Basic Square Black Tubular chrome brass arm

REF 8 66 967

Eclips Illuminated Round Black Flat chrome brass arm

REF 8 66 655

Eclips Illuminated Round Black Tubular chrome brass arm



PRODUCT ADVANTAGES

- LED lighting
- Magnifying reflection x3
- No electrical connection required

CHARACTERISTICS

- Runs on a standard (LR20 (D) / 3.6 V) lithium battery (included)
- Activated by a sensory system
- Timer: 3 minutes Battery life: ~5 years, depending on use
- Magnifying reflection x3
- 2 arm versions available:
- Tubular chrome brass: 4 mobile joints
- Flat chrome brass: 3 mobile joints
- 2 year warranty

Round model dimensions:

- Flat arm:
- 180 (L) x 195 (H) x 80/230 (D) mm
- Tubular arm:
- $180 (L) \times 285 (H) \times 65/330 (D) mm$
- Mirror diameter: 180 mm

Square model dimensions:

- Flat arm:
- 180 (L) x 195 (H) x 90/230 (D) mm
- Tubular arm:
- 180 (L) x 270 (H) x 65/330 (D) mm
- Surface of mirror: 180 x 180 mm



CELESTE MAINS OPERATED







TWO LIGHTING OPTIONS WARM OR COLD WHITE LIGHT



PRACTICAL SMARTECH® BLUE TOUCH SENSOR

PRODUCT ADVANTAGES



2 lighting options: warm or cold white



Magnifying reflection x3



SmarTech® Blue Capacitive detector

- 220-240 V
- Mirror diameter: 200 mm
- Wall-mounted double arm
- Magnifying reflection x3
- LED lighting
- Warm or cold white light
- Manual off switch or auto off after 15 minutes
- Brass (rust resistant)
- Finish: Chrome
- Class II
- 2 year warranty
- Dim. 460 (L) x 160 (H) mm
- Mirror diameter: 235 mm

TWO SIDED MIRRORS

FIESTA DESKTOP







REF **8 66 1514** REF **8 66 1515** Fiesta Chrome desktop Fiesta Gold desktop

PRODUCT ADVANTAGES

- Double sided mirror (normal and magnification x3)
- Choice of 3 finishes
- Tubular chrome brass arm

CHARACTERISTICS

- Dim. : 130 (L) x 365 (H) x 200 (D) mm
- Mirror diameter: 200 mm

FIESTA WALL-MOUNTED



PRODUCT ADVANTAGES

- Double sided mirror (normal and magnification x3)
- Choice of 3 finishes
- Tubular chrome brass arm

- Dim. : 230 (L) x 300 (H) x 305 (D) mm
- Mirror diameter: 200 mm



ORCHESTRO

DESIGNED IN FRANCE





PRODUCT ADVANTAGES

- Adjustable
- Easy to clean
- Water resistant

CHARACTERISTICS

- Colours: White, Black and/or Wood

Dimensions:

- Orchestro White Bathroom Tray: 321 (L) x 155 (D) x 25 (H) mm
- Second Orchestro bathroom tray (Ref. 8 66 1588 / Ref. 8 66 1589): 150 (L) x 155 (D) x 25 (H) mm

STYLUS TRAY



REF 8 66 762 Stylus Small Tray

PRODUCT ADVANTAGES

- Functional
- · Easy to clean

CHARACTERISTICS

- Material: bamboo
- Warm, natural colour
- 4 protective pads
- Water resistant
- Dim.: 275 (L) x 140 (D) x 25 (H) mm / 260 g

ZEN LINE TRAYS



REF 8 66 887 Zen Line II Small Tray White

REF 8 66 893 Zen Line II Small Tray Black

PRODUCT ADVANTAGES

- Burn resistant
- · Anti-stain finish

- Choice of 2 colours: White or Black
- Dim.: 295 (L) x 155 (D) x 10 (H) mm / 368 g



ISISS

MADE IN FRANCE







REF 8 44 1768 Isiss White

PRODUCT ADVANTAGES


- Ecological & economical: reusable container
- 3 labels included (Soap, Shampoo & Lotion)
- · Anti-theft system included

CHARACTERISTICS

- Key locking system for container Capacity: 300 mL Material: ABS

- Flow: 1 mL per pump
- Transparent container
- Frosted finish label included
- Meets HACCP requirements
- -1 year warranty
- Dim.: 75 (L) x 202 (H) x 58 (D) mm

SANIBOX DISPENSERS



Sanibox Square Tissue Box

Sanibox Rectangular Tissue Box

REF 8 99 1307 REF 8 99 1314 REF 8 99 1310 REF 8 99 1312 REF 8 99 1306 REF 8 99 1313 REF 8 99 1309 REF 8 99 1311

Black

Matte Black

Sanibox Hygienic Bag Dispenser

O White Chrome

REF 8 99 1308 REF 8 99 1315

+ REF 8 88 1316

Women's hygiene bags (pack of 48 refills of 25 bags each)

PRODUCT ADVANTAGES

- A complete, harmonious range
- 4 elegant finishes: White, Chrome, Black or Matte Black

- Material: ABS
- Wall mounting possible for rectangular boxes
- Dim. (square tissue box):
- 135 (L) x 130 (H) x 135 (D) mm
- Dim. (rectangular tissue box):
- 142 (L) x 60 (H) x 260 (D) mm - Dim. (hygienic bag dispenser): 98 (L) x 137 (H) x 26 (D) mm



DYNA









INNOVATION

RECHARGES BY SIMPLY STEPPING ON THE BUTTON ONCE

REF 8 66 1527 Dyna Scale

PRODUCT ADVANTAGES

+40000-

No batteries required



Selection of weight display in lb or kg



Ultra-thin (just 25 mm)

CHARACTERISTICS

- No batteries required
- Auto power off
- LCD display
- Weight displayed in kg or lb
- 5 mm tempered glass surface
- Max load: 180 kg
- 2 year warranty
- Dim. : 300 (L) x 25 (H) x 300 (D) mm

ELAN



REF 8 66 1146

Elan Scale Classic Silver

PRODUCT ADVANTAGES

- Extra-flat design
- · Selection of weight display in lb or kg

CHARACTERISTICS

- Runs on 2 AA batteries (included)
- Activated by a sensory system
- Auto power off
- Backlit LCD display
- Max load: 180 kg
- 2 year warranty
- Dim. : 370 (L) x 18 (H) x 200 (D) mm

ROND PEDAL BIN





Pedal Bin 3 L Mirror

Stainless Steel



RFF 8 99 432

REF 8 99 436 Pedal Bin 5 L Mirror Pedal Bin 5 L White Stainless Steel

REF 8 99 433

Pedal Bin 3 L White

PRODUCT ADVANTAGES

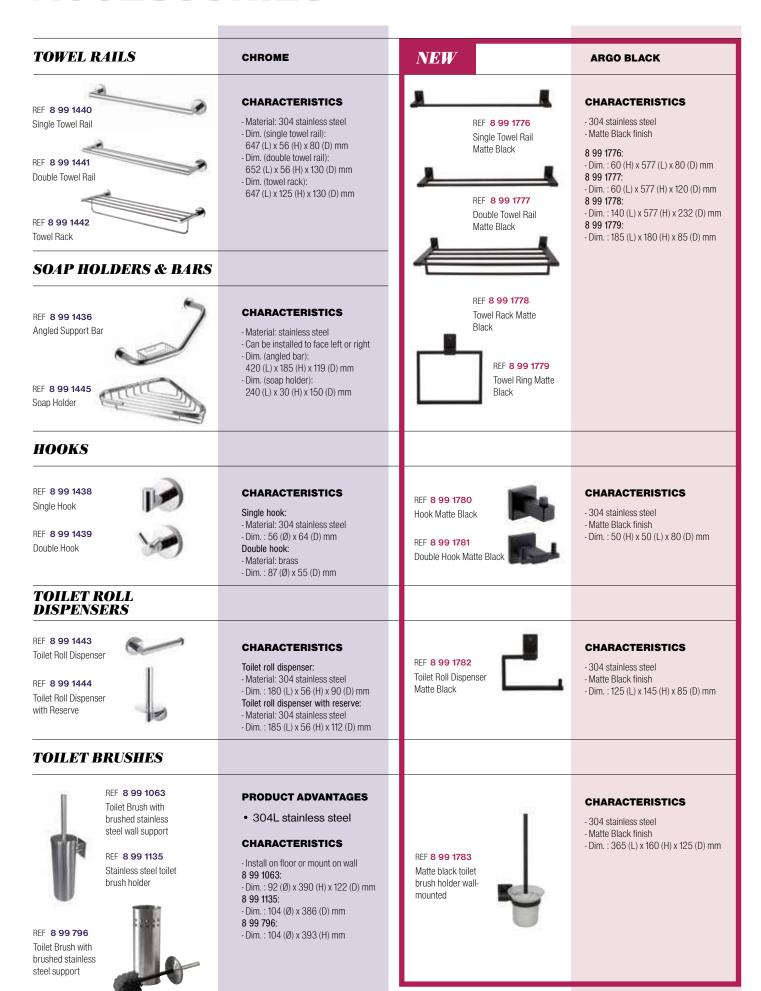
- · Plastic inner container
- Fire resistant design
- · Smooth material, very easy to clean

- Material: metal exterior
- Plastic inner container
- Rubber protection at base
- Robust opening mechanism
- Floor grip reinforced by two rubber pads
- Colours: Matte Black, Mirror Stainless Steel (18/0) or White
- Dim. (3 L): 167 (Ø) x 270 (H) mm
- Dim. (5 L): 203 (Ø) x 284 (H) mm

ACCASTILLAGE RANGE

WASHROOM & BATHROOM ACCESSORIES





METIS



AN ADJUSTABLE, FLEXIBLE CONCEPT WHICH MAKES IT EASY TO CONVERT A BATHROOM THANKS TO REMOVABLE AND INTERCHANGEABLE ELEMENTS.

Comprising removable and interchangeable elements, this range enables the evolution and conversion of bathrooms, easily and without any technical work, based on individual needs, to switch from a classic shower space to a comfortable, safe space accessible by people with reduced mobility. The adjustable, flexible aspect meets the constraints facing hotels, retirement homes and municipalities, where the bathroom can be used by anyone. The design of the proposed products also has a non-stigmatizing effect thanks to the universal aesthetics.



REF 8 99 1730 METIS - Straight Bar

Charcoal Grev

REF 8 99 1639 White

REF 8 99 1731

METIS - Angled Bar 46 Charcoal Grey

REF 8 99 1640 White

REF 8 99 1732

METIS - Angled Bar 84 Charcoal Grev

REF 8 99 1641 White

REF 8 99 1733

METIS - T or L Shower Bar Charcoal Grey

REF 8 99 1642 White

REMOVABLE / INTERCHANGEABLE ACCESSORIES



Scan me to play the video



PRODUCT ADVANTAGES

- · Interchangeable equipment as per user needs
- · Absolute space savings
- · Ergonomic and easy to install

CHARACTERISTICS

- Tolerated CE load: 150 kg
- Lab tested with a load of 225 kg

40 CM STRAIGHT BAR

- Material: aluminium
- Colour: Charcoal Grey with Matte Chrome or White bracket covers
- Dimensions: 437 (L) x 70 (H) x 67 (D) mm

ANGLED BARS

- Material: aluminium
- 135° angle
- Colour: Charcoal Grey with Matte Chrome or White bracket covers
- Dim. (46): 424 (L) x 224 (H) x 67 (D) mm
- Dim. (86): 741 (L) x 355 (H) x 67 (D) mm

T SHOWER BAR

- Adjustable: convertible between L and T shapes
- Material: aluminium
- Colour: Charcoal Grey with Matte Chrome or White bracket covers
- Dim. : 637 (L) x 1296 (H) x 67 (D) mm

- Detachable from its wall support, the shelf can be installed in the place of the seat
- Material: polymer
- Colours: Charcoal Grey or White

SHOWER SEAT

- Materials: polymer and aluminium
- Colours: Charcoal Grey and Matte Grey or White
- Dim.: 442 (L) x 450 (H) x 500 (D) mm

HEIGHT ADJUSTABLE GRAB BAR KIT

- Assisted seating
- Materials: aluminium and synthetic resin
- Colour: Charcoal Grey with Matte Chrome or White bracket covers
- Dim.: 600 (L) x 182 (H) x 182 (D) mm



MINIBARS

MINIBARS



HOW TO CHOOSE THE RIGHT MINIBAR

Our minibars are fitted with next-gen smart technologies. Whether they use thermo-absorption or thermoelectric systems, our minibars are eco-friendly, reliable and completely silent





THE JVD SELECTION

THERMO-ABSORPTION

Next generation thermo-absorption minibars blend the Peltier effect with absorption to generate cold. They are ecological, reliable and completely silent, consuming 66% less energy and therefore quickly offsetting the slightly higher cost (in less than a year).

OTHER TECHNOLOGIES

THERMOELECTRIC / PELTIER

Thermoelectric minibars use the Peltier effect to generate cold. They are very reliable but relatively noisy. Their temperature is not adjustable, and they consume relatively high quantities of energy.

COMPRESSION

Compression minibars use a refrigerant to cause cooling by compression. They are effective and affordable but are often loud and tend to suffer wear and tear on the mechanical parts.

ABSORPTION

Absorption minibars generate cold by heating a mixture that contains ammonia. They are very affordable, reliable and totally silent, but they sometimes require complete ventilation at the back and may emit a strong ammonia smell in the case of a leak.

MINIBAR 40 L DRAWER



REF **8 66 1611** Minibar 40 L Drawer



PRACTICAL

PRODUCT ADVANTAGES



silent 24/7



Eco-friendly



Affordable

- 220-240 V / 65 W
- 50-60 Hz
- Energy consumption: 0.4 kWh/24 hrs
- Thermo-absorption
- Adjustable drink dividers
- Auto defrost
- LED lighting inside
- Dim. : 412 (L) x 495 (H) x 460 (D) mm
- 2 year warranty

MINIBARS

MINIBAR 40 OR 30 L









REF 8 66 1353 Minibar TA 40 L Solid Door



REF 8 66 1352 Minibar TA 30 L Glass Door

REF 8 66 1354 Minibar TA 40 L Glass Door



SECURE LOCKS WITH A KEY



ADAPTIVE REVERSIBLE DOOR HINGE



ROBUST

PROTECTIVE GRIDS TO

GLASS SHELVES

PRODUCT ADVANTAGES



Silent 24/7



Economical thanks to thermo-absorption technology



Reliable: no motor, no moving parts

CHARACTERISTICS

- 220-240 V / 65 W
- 50-60 Hz
- Thermo-absorption
- Energy consumption:
- 40 L: Solid door: 0.26 kWh/24 hrs / Class A+ 30 L: Solid door: 0.39 kWh/24 hrs / Class B
- Reversible door hinge
- LED lighting inside
- Auto defrost
- 2 glass shelves
- 2 year warranty

Outer dimensions:

30 L:

- Solid door: 485 (H) x 385 (L) x 440 (D) mm
- Glass door: 485 (H) x 385 (L) x 440 (D) mm
- Solid door: 550 (H) x 403 (L) x 435 (D) mm
- Glass door: 550 (H) x 405 (L) x 435 (D) mm



SAFES

SAFES



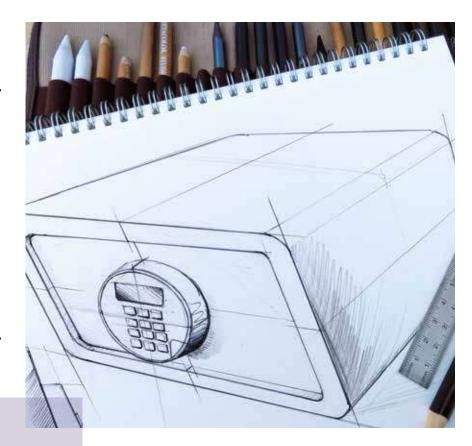
JVD safes are synonymous with peace of mind. Your guests have access to a robust, secure solution for their belongings. You have JVD solutions and service for the simple, easy management of your safes.

ILLUMINATED

Our safes are designed with a backlit keypad and interior lighting to make it simple and easy to use.

SECURE

Our safes are fitted with an electronic anti-aggression mechanism & are blocked for 15 minutes after 4 failed attempts.



PRACTICAL

If your quest loses their code, our safes can be unlocked using a key or a remote control.

A WORD **FROM** THE DESIGNER

Fortress is a new safe created to be effective. It is the fruit of an obvious design. To reflect a spirit of tradition and to provide reassurance, a very simple general design was created: a circle in a rectangle, the very symbol of a safe.

Thanks to a very refined treatment of the design, the product possesses a very modern, timeless dimension. Two other strengths make the product rather ingenious: the very discreet grip to the left of the front plate and a slightly tilted keypad to improve ergonomics when the product is installed at a low height.

Jean-Guy de Russé

SMART

Thanks to the remote control, it is easy to view a history of actions (records of the dates and times when the safe was opened) and to unlock the safe.





+ REF 8 66 683 Remote control

SAFES

ICONIC DRAWER SAFE





PRODUCT ADVANTAGES

- Code locking
- Can accommodate a 15" laptop computer
- Extra-flat
- Can be installed in a drawer

CHARACTERISTICS

- Locks with a 4 to 6 digit code
- Blocked for 15 minutes after 4 incorrect attempts
- Lock release and control device for hotel management*
- Power supply: 4 LR6 (AA, 1.5 V) batteries (included)
- Warning when the batteries run low
- Closes with 2 steel bolts (Ø 20 mm)
- Secure attachment: 2 points at the back and at the
- 2 year warranty with lifetime support
- Inner dim.: 395 (L) x 342 (H) x 105 (D) mm (14 L)
- Outer dim.: 400 (L) x 350 (H) x 130 (D) mm

GUARDIAN



Guardian



CARD LOCKING

PRODUCT ADVANTAGES

- · Code or card locking
- Can accommodate a 15" laptop computer

- Locks with a 4 to 6 digit code or a magnetic card
- Blocked for 15 minutes after 4 incorrect attempts
- Lock release and control device for hotel management*
- Power supply: 4 LR6 (AA, 1.5 V) batteries (included)
- Warning when the batteries run low
- Closes with 2 steel bolts (Ø 20 mm)
- 2 year warranty with lifetime support
- Inner dim.: 425 (L) x 220 (H) x 310 (D) mm (29 L)
- Outer dim.: 430 (L) x 230 (H) x 410 (D) mm

SAFES

FORTRESS



Fortress 14"

REF **8 66 1605** Fortress 15"



CAN ACCOMMODATE A 14" OR 15" LAPTOP COMPUTER. LIGHT

PRODUCT ADVANTAGES

- · Cost-effective
- Code locking
- Can accommodate a 14" or 15" laptop computer

CHARACTERISTICS

- Locks with a 4 to 6 digit code
- Blocked for 15 minutes after 4 incorrect
- Lock release and control device for hotel management
- Power supply: 4 LR6 (AA, 1.5 V) batteries
- Warning when the batteries run low
- Closes with 2 steel bolts (Ø 20 mm)
- Secure attachment: 4 points at the base and 2 at the back
- 2 year warranty with lifetime support Inner dim. (14" / 20 L):
- 350 (L) x 190 (H) x 305 (D) mm Outer dim. (14" / 20 L):
- 355 (L) x 195 (H) x 405 (D) mm
- Inner dim. (15" / 26 L): 430 (L) x 200 (H) x 315 (D) mm
- Outer dim. (15" / 26 L): 435 (L) x 205 (H) x 415 (D) mm

TRUSTEE



REF 8 66 783 Trustee Compact



REF 8 66 1390 Trustee Compact White

PRODUCT ADVANTAGES

- Compact
- · Also available in White

CHARACTERISTICS

- Locks with a 4 to 6 digit code
- Blocked for 15 minutes after 4 incorrect attempts
- Lock release and control device for hotel management
- Power supply: 4 LR6 (AA, 1.5 V) batteries (included)
- Warning when the batteries run low
- Closes with 2 steel bolts (Ø 20 mm)
- Secure attachment: 2 points at the back and at the base
- 2 year warranty with lifetime support
- Inner dim.: 350 (L) x 185 (H) x 200 (D) mm (13 L)
- Outer dim.: 355 (L) x 195 (H) x 250 (D) mm

SAFE ACCESSORIES

NEW

A simple, secure solution for unlocking a Fortress safe. The Smart Key allows the hotel to create and use a Service Code and to unlock Fortress safes when a guest forgets their code or if the battery is low.

SMART KEY

Dim.: 42 (L) x 94 (H) x 35 (D) mm

REF 8 66 1784 Smart Key



REF 8 66 683 Remote lock release and control

device

REMOTE CONTROL

Thanks to the remote control, it is easy to view a history of actions (records of the dates and times when the safe was opened) and to unlock

CHARACTERISTICS

- Dim.: 105 (L) x 190 (H) x 37 (D) mm



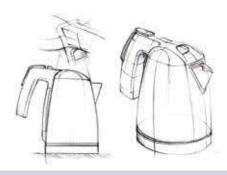
WELCOME TRAYS TRAYS, KETTLES & ESPRESSO MACHINES



Elegance, design and ergonomics: the threefold expectations which inspire our products. Over a cup of hot chocolate, tea or coffee, each moment becomes a time of comfort, relaxation and well-being.

TRAYS

The essential accessory to showcase your welcome products and to put the final touch of design on your rooms. Our broad range of trays made of wood, leather or melamin ensure there is something to suit any environment. With the possibility of incorporating the base of one of our kettles, they combine to form a perfect whole.



A WORD **FROM** THE DESIGNER

In recent years, we have witnessed a profound change in hotel room design. We have shifted from often stereotypical settings to places for experiences. For guests, the time spent there should be atypical, personal and sometimes even surprising. Our products' design further contributes to this new trend. Arranged in increasingly varied environments, they add their own aesthetic touches whilst either fitting in seamlessly or boldly standing out. Naturally, in addition to their decorative aspects, each object must also offer services specific to a hotel room, in a way which is efficient, robust, safe and faithful to the hotel's philosophy. They should be simple, universal and ergonomic in their use. Our products are inspired by this twofold expectation of practicality and aesthetics.

Jean-Guy de Russé

KETTLES

Developed wholly in France by our Design Department in a combination of functionality, elegance and clever technology, our kettles will be able to accompany your guests' morning wake-up routines and moments of relaxation. Conceived specifically for hotels, they are also easy on your teams.



ESPRESSO MACHINES

Our machines are designed to offer a simple solution which will make delicious espresso for your guests. No need for a dedicated space: thanks to their small size, they can fit anywhere. The options offered by our espresso machines provide something for any urge, any moment and any guest.

MODUS VIVENDI





REF 8 66 1458 Modus Vivendi 1 L Black

REF 8 66 1457 Modus Vivendi 1 L Blue

REF 8 66 1459 Modus Vivendi 1 L Yellow



EASY TO CLEAN
WIDE OPENING AND
CONCEALED HEATING
ELEMENT



WATER LEVEL INDICATOR

PRODUCT ADVANTAGES



Easy to clean: wide opening and concealed heating element



Hygienic Interior of 304 stainless steel



Colourful Available in 3 finishes

- Rated power: 1500 W
- Supply voltage: 220-240 V
- Class I
- Maximum capacity: 1 L
- Interior of 100 % 304 stainless steel Auto shutoff when boiling or empty
- Concealed heating element
- 360° rotation on the base
- On/off indicator
- Water level indicator
- 2 year warranty Dim. : 200 (Ø) x 220 (H) x 145 (D) mm

KETTLES

DIVA DOUBLE WALL







REF 8 66 1341 Diva 1 L Black



REF 8 66 1342 Diva 1 L White



REF 8 66 1343 Diva 1 L Stainless Steel



AUTO SHUTOFF BY SIMPLY GRIPPING THE SWITCHSAFE® HANDLE



EASY TO OPEN OPENS WITH ONE HAND THANKS TO AN ASSISTED OPENING LID



FITS INTO TRAYS ATTACHES TO JVD TRAYS



EASY TO CLEAN WIDE OPENING MAKES IT EASY TO CLEAN

PRODUCT ADVANTAGES



Safe: JVD SwitchSafe® handle



Double wall: quieter, holds heat longer, no risk of burns



Hygienic: inner wall & lid made of 100% stainless steel

- Rated power: 1500 W
- Supply voltage: 220-240 V
- Class I
- Maximum capacity: 1 L Interior of 100 % 304 stainless steel
- Auto shutoff when boiling or empty
- 360° rotation on the base
- On/off indicator
- Cord length: 60 cm
- 2 year warranty
- Dim.: 145 (L) x 213 (H) x 210 (D) mm

DUCHESSE STAINLESS STEEL







THANKS TO ITS 90° OPENING

PRODUCT ADVANTAGES

- 2 finishes: shiny or brushed stainless steel
- Safe:
 - JVD SwitchSafe® handle

CHARACTERISTICS

- Rated power: 1250 W
- Supply voltage: 220-240 V
- Class I
- Maximum capacity: 0.8 L
- Auto shutoff when boiling or empty
- 360° rotation on the base
- On/off indicator
- Cord length: 70 cm
- 2 year warranty
- Dim. : 127 (Ø) x 194 (H) x 208 (D) mm

DUCHESSE

ECO CONCEPTION











REF 8 66 1010 Duchesse 0.8 L White



RFF 8 66 760 Duchesse 0.6 L Ivorv

REF 8 66 1012 Duchesse 0.8 L Ivory



RFF 8 66 759 Duchesse 0.6 L Black

REF 8 66 1011 Duchesse 0.8 L Black

PRODUCT ADVANTAGES

- Water level indicator on 0.8 L models
- 0.6 L model: compact and energy and water efficient
- Safe: JVD SwitchSafe handle

CHARACTERISTICS

- Rated power: 0.6 L: 800 W 0.8: 1250 W

- Supply voltage: 220-240 V
- Class I
- Maximum capacity: 0.6 L / 0.8 L Auto shutoff when boiling or empty
- 360° rotation on the base
- On/off indicator
- Cord length: 60 cm
- 2 year warranty
- Dim. (0.6 L): 127 (Ø) x 162 (H) x 206 (D) mm
- Dim. (0.8 L): 135 (Ø) x 187 (H) x 230 (D) mm



TRAYS A WIDE RANGE OF FITTED TRAYS



POWER OFF MADE EASY BY SIMPLY GRIPPING THE SWITCHSAFE® HANDLE



EASY TO CLEAN THANKS TO A WIDE OPENING AND A HIDDEN ELEMENT

KETTLES

ZENITH INOX



PRODUCT ADVANTAGES

- 2 finishes: shiny or brushed stainless steel
- Easy to clean
- · Water level indicator

CHARACTERISTICS

- Rated power: 1500 W
- Supply voltage: 220-240 V
- Class I
- Maximum capacity: 1 L
- Auto shutoff when boiling or empty
- 360° rotation on the base
- Cord length: 70 cm
- 2 year warranty
- Dim. : 145 (Ø) x 210 (H) x 200 (D) mm

ZENITH







REF 8 66 375 Zenith 0.8 L White



RFF 8 66 376 Zenith 0.8 L



REF 8 66 377 Zenith 0.8 L Black



TRAYS A WIDE RANGE OF FITTED TRAYS

PRODUCT ADVANTAGES

- Easy to clean
- · Large capacity
- 3 colours: White, Ivory or Black

CHARACTERISTICS

- Rated power: 1100 W

- Supply voltage: 220-240 V
- Class I
- Maximum capacity: 0.8 L
- Auto shutoff when boiling or empty
- 360° rotation on the base
- On/off indicator light
- Cord length: 70 cm
- 2 year warranty
- Dim. (0.8 L): : 125 (Ø) x 190 (H) x 200 (D) mm

ACCESSORIES



KETTLE DESCALER

- Kettles like new in just few seconds
- -700 g for 90 uses

ANTI-THEFT SYSTEM FOR KET-

- Compatible with all JVD kettles
- Power cord slides into the wall-mounted support
- Dim.: 40 (L) x 18 (W) x 19 (D) mm

ESPRESSO MACHINES

MINI CORSETO BLACK











JUST 2 BUTTONS FOR INTUITIVE USE



ADJUSTABLE CUP SUPPORT COMPATIBLE WITH SMALL AND

PRODUCT ADVANTAGES

- The most compact espresso compatible machine on the market
- · The flavour of real Italian coffee (pump Made in Italy)
- Easy to clean

- Rated power: 1400 W
- Supply voltage: 220-240 V
- Class I
- Removable 0.8 L tank
- Pod type: capsules
- 2 year warranty
- Dim. : 118 (L) x 230 (H) x 302 (D) mm



ORCHESTRO







PRODUCT ADVANTAGES

- Adjustable
- · Easy to clean
- Can accommodate an espresso machine and/or a kettle

- Colours: White, Black and/or Wood
- Welcome trays: the capsule holder is reversible: one side with 6 slots and the other with 3

- Tray (Ref. 8 66 1581 / Ref. 8 66 1582): 321 (L) x 295 (D) x 37 (H) mm
- Second tray (Ref. 8 66 1583 / Ref. 8 66 1584): $162 \; (L) \; x \; 300 \; (D) \; x \; 37 \; (H) \; mm$
- Sachet holder (Ref. 8 66 1585):
- 115 (L) x 70 (D) x 30 (H) mm
- Capsule holder (Ref. 8 66 1586): 137 (L) x 93 (D) x 13 (H) mm

CHARME





REF 8 66 1020 Charme Sachet Holder



ELEGANCE

PRODUCT ADVANTAGES

- A timeless design with a leather look
- Easy to clean (water resistant)
- Highly resistant (synthetic leather)

CHARACTERISTICS

- Materials: synthetic leather and plastic - Colour: Black

Dimensions and weights:

- Tray: 400 (L) x 260 (D) x 32 (H) mm / 850 g
- Sachet holder: 160 (L) x 80 (D) x 60 (H) mm / 230 g

IMPÉRIAL



DESIGNED IN FRANCE







PRACTICAL INTEGRATED DRAWER



ANTI-THEFT CABLE ATTACHED TO

PRODUCT ADVANTAGES

- · Compact with a drawer
- Easy to clean
- Kettle can be locked into the tray
- FSC wood

CHARACTERISTICS


- Material: stained FSC certified pine (from sustainably managed forests)
- Finish: mahogany
- Designed to accommodate any JVD kettle (except Zenith Stainless Steel and Zenith 1.2 L)
- Max diameter: 136 mm
- Kettle locking system
- Integrated drawer
- Capacity: 1 kettle, 2 cups
- Protective pads on the tray and drawer
- Water resistant

Dimensions and weights:

330 (L) x 50 (H) x 200 (D) mm / 700 g



STYLUS







PRODUCT ADVANTAGES

- 3 matching products: tray, small tray and sachet holder
- Functional
- Easy to clean

CHARACTERISTICS

- Material: bamboo
- Warm, natural colour
- 4 protective pads on each product
- Water resistant
- Capacity: 32 sachets, 1 kettle, 2 cups Dimensions and weights:
 - Tray: 380 x 300 x 25 mm / 1000 g
 - Sachet holder: 150 x 100 x 50 mm / 140 g

- Small tray: 275 x 140 x 25 mm / 260 g

MAJESTIC II



DESIGNED IN FRANCE





REF 8 66 1165 Majestic II Tray

PRACTICAL INTEGRATED SLOTS FOR SACHETS

PRODUCT ADVANTAGES

- · Eco-friendly bamboo material for forest conservation
- Robust
- 2 handles
- Integrated slots for sachets
- Easy to clean

CHARACTERISTICS

- Material: FSC certified bamboo (from sustainably managed forests)
- Capacity: 18 sachets, 1 kettle, 2 cups
- 4 protective pads
- Water resistant

Dimensions and weights: 360 (L) x 20 (H) x 220 (D) mm / 1000 g

TRAYS

ZEN LINE II



PRODUCT ADVANTAGES

- Burn resistant
- · Anti-stain finish
- Possibility of incorporating a JVD kettle base

CHARACTERISTICS

- Certified food safe
- Choice of 3 colours: White, Ivory or Black
- Designed to accommodate any JVD kettle (except Zenith Stainless Steel)

Dimensions and weights:

- Tray: 374 (L) x 295 (D) x 24 (H) mm / 1000 g
- Small tray: 295 (L) x 155 (D) x 10 (H) mm / 368 g
- Small sachet holder: 150 (L) x 114 (D) x 49 (H) mm / 210 g

MAESTRO



	Black	○ White	Ivory
Maestro Tray	REF 8 66 1162	REF 8 66 1156	REF 8 66 1159
Maestro Pierced Tray	REF 8 66 1163	REF 8 66 1157	REF 8 66 1160
Maestro Cup 200 mL + Saucer	REF 8 66 1164	REF 8 66 1158	REF 8 66 1161



PRACTICALPOSSIBILITY OF INCORPORATING THE
KETTLE'S ELECTRIC BASE UNDER THE
PIERCED TRAY

PRODUCT ADVANTAGES

- Compact, optimized dimensions
- Integrated sachet holder
- Burn resistant
- Anti-stain finish
- Possibility of incorporating a JVD kettle base

CHARACTERISTICS

- Certified food safe
- Choice of 3 colours: White, Ivory or Black
- Designed to accommodate any JVD kettle (except Zenith Stainless Steel)

Dimensions and weights:

- Tray: 400 (L) x 200 (D) x 28 (H) mm / 560 g
- Pierced tray diameter: 89 mm
- Cup set (1 cup, 200 mL + 1 saucer): 123 (L) x 98 (D) x 103 (H) mm / 190 g



MUSE ALARM STATION





REF **8 66 1610** Muse Round Bluetooth Alarm Station





PRACTICAL
WITH ITS 2 USB PORTS



INTEGRATED MOBILE PHONE CHARGING CORDS APPLE / ANDROID



+ REF 2 10 2097 Anti-theft System

PRODUCT ADVANTAGES

- Created for hotels: Nonrepeatable alarm / rechargeable battery
- Integrated mobile phone charging cords
- · High quality of stereo sound

- Power supply: 220-240 V / 24 W
- 2 USB ports and 2 quick charge cords (2.0 A)
- Bluetooth 4.0
- LCD display
- Dual 5 W stereo speakers
- System with 2 rechargeable batteries in case of an automatic power cut
- Anti-theft system (optional)
- 2 year warranty
- Dim.: 170 (H) x 170 (L) x 95 (D) mm



SENSORWAKE RESORT

DESIGNED IN FRANCE

A guaranteed motivating awakening in under 3 minutes:



Stimulating diffusion of scent



Activation of a circle of light



Beginning of a gentle

Sensorwake refills:



REF 8 66 1638 Sensorwake Alarm



RFF 8 88 1633 Mint

REF 8 88 1634 Cappuccino

RFF 8 88 1635 Chocolate

RFF 8 88 1636 .lasmine

REF 8 88 1637 Forest's Edge

PRODUCT ADVANTAGES

- Scented sensory alarm clock
- · Choice of 5 fragrances created and manufactured in France
- Non-repeatable alarm
- · Optional anti-theft solution

CHARACTERISTICS

- Power supply: 230 V 50/60 Hz
- Backlit on/off buttons
- 5 melodies
- 5 volume levels
- Non-repeatable alarm
- Backup battery
- Capsule duration: 30 wake-ups
- 1 Mint capsule included
- 2 year warranty
- Dim.: 100 (L) x 101 (H) x 103 (D) mm

ZOUK DOCKING STATION



REF 8 66 1317 Zouk Bluetooth Station



ANTI-THEFT

PRODUCT ADVANTAGES

- · Created for hotels: maximum volume setting / non-repeatable alarm / rechargeable battery / Bluetooth system limited to one room
- · Created for hotel quests: 4 levels of backlighting Easy to use

CHARACTERISTICS

- Power supply: 100-240 V 50-60 Hz
- Bluetooth speaker system
- 2 USB ports
- FM radio
- Backlit buttons for ease of use
- Fitted with a large LCD display
- Adjustable volume (limited to 80 dBA)
- Included anti-theft
- 2 year warranty
- Dim.: 140 (L) x 120 (H) x 141 (D) mm

POWER CLOCK DOCKING STATION



REF 8 66 1434 Power Clock

+ REF 2 10 2097 Anti-theft system (optional)




PRODUCT ADVANTAGES

- · Created for hotels: maximum volume setting / nonrepeatable alarm / rechargeable battery
- Created for hotel guests: 4 levels of backlighting Easy to use / universal

- Power supply: 100-240 V 50-60 Hz
- 2 USB ports
- Backlit buttons for ease of use
- Adjustable volume
- Optional anti-theft
- 2 year warranty
- Dim.: 135 (L) x 60 (H) x 100 (D) mm

RACK MODERN METAL LUGGAGE





REF 8 66 1530 Modern Metal Rack Black



4 HIGH-STRENGTH SYNTHETIC LEATHER STRAPS

PRODUCT ADVANTAGES

- Compact
- 4 high-strength synthetic leather straps
- Contemporary design
- · Ultra-sturdy

- Material: epoxy steel
- Finish: glossy black
- 4 brown synthetic leather straps
- Floor protection pads
- Folded dimensions: 515 (L) x 612 (H) x 45 (D) mm Unfolded dimensions: 515 (L) x 465 (H) x 405 (D) mm



RACK WOODEN LUGGAGE







REF 8 66 196 Straight Rack black rubberwood



PRACTICAL ASYMMETRICAL TO AVOID CONTACT WITH THE WALL



ULTRA-STURDY 4 HIGH-STRENGTH STRAPS (220 KG)



ANTI-BACTERIAL BACTERIA RESISTANT WOOD

PRODUCT ADVANTAGES

- · Extremely compact when folded (just 3.5 cm)
- · No contact with the wall
- · Patented model

CHARACTERISTICS

- Made of exotic water and bacteria resistant wood
- 4 high-strength straps
- Payload: 220 kg
- Unfolded dim.: 632 (L) x 517.5 (H) x 558 (D) mm
- Folded dim.: 632 (L) x 754 (H) x 35 (D) mm
- Material: black rubberwood

RACK METAL LUGGAGE







PRODUCT ADVANTAGES

- With or without back
- · Compact when folded
- Chrome, gold or copper finish

CHARACTERISTICS

- Steel tubes: Ø 25 mm (1 mm thick)
- 4 high-strength straps + 2 tie-down straps
- Payload: 220 kg

- Unfolded dim.: 665 (L) x 500 (H) x 400 (D) mm
- Folded dim.: 90 (L) x 630 (H) mm

Rack with back:

- Unfolded dim.: 675 (L) x 705 (H) x 520 (D) mm
- Folded dim.: 100 (L) x 860 (H) mm

BRILLIANCE TORCH



RFF 8 66 1227 Brilliance Torch



AUTO ON/OFF

PRODUCT ADVANTAGES

- Auto on/off
- Powerful light (13 LEDs)
- No electrical connection (runs on 3 AA batteries, not included)

CHARACTERISTICS

- Bulbs: 13 LEDs
- 2 year warranty
- Dim. (torch + base): 60 (Ø) x 195 (H) x 55 (D) mm

P53

BINS





DOUBLE WALL



REF **8 99 1007**Waste Bin 10 L Double
Wall Satin Stainless
Steel



REF **8 99 546** Waste Bin 10 L Double Wall Black



PRACTICAL
DOUBLE WALL SYSTEM TO
CONCEAL THE BAG AND HOLD
IT IN PLACE

10 LITRES

PRODUCT ADVANTAGES

• Contemporary design

CHARACTERISTICS

Perforated bin:

- Can be used as a laundry bin
- Rubber protection at the base to prevent scratching the floor
- Colour: Mirror Stainless Steel
- Dim. : 200 (Ø) x 297 (H) mm

Waste bin:

- Double wall system to conceal the bag and hold it in place
- Colours: Black, Satin Stainless Steel or Leather
- Available with double walls for the Black and Satin Stainless Steel models
- Dim. : 225 (Ø) x 270 (H) mm

SINGLE WALL



REF **8 99 1087** Waste Bin 10 L Single Wall Black Leather Look



REF**8 99 1088** Waste Bin 10 L Single Wall Leather Look



REF **8 99 545** Perforated Bin 10 L Mirror Stainless Steel



JVD

ROOM ACCESSORIES

ROUND SORTING BIN



ROUND SORTING BIN WITH 2 CONTAINERS



Round Sorting Bin with 2 Containers

10 LITRES

CHARACTERISTICS

- Rubber protection at base
- Water and rust resistant inner containers
- Outer container of epoxy steel
- Inner containers of polypropylene
- Capacity: 10 L
- Outer colour: Black
- Printed sorting guide symbols
- Dim. : 225 (Ø) x 270 (H) mm

SORTING BIN

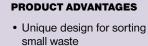


REF **8 99 881**Sorting Bin Black with 3 Black Containers



REF **8 99 1031**Sorting Bin Brushed Stainless Steel with 3 Black Containers

RECTANGULAR BIN



• 6 stickers included

10 LITRES

 Easy to empty thanks to integrated handles

CHARACTERISTICS

- Rubber protection at the base to prevent scratching the floor
- Capacity: 3 x 3.3 L
- Outer colours: Black or Brushed Stainless Steel
- Removable containers (black or colours)
- Dim. : 245 (Ø) x 300 (H) mm

RECTANGULAR SORTING BIN WITH 2 CONTAINERS

14 LITRES

PRODUCT ADVANTAGES

- Easy to empty (2 containers)
- Robust (steel outer container)

CHARACTERISTICS

- Outer container of epoxy steel
- Inner containers of polypropylene
- Outer colour: Black
- Capacity: 14 L
- Dim. : 270 (L) x 290 (H) x 210 (D) mm

REF **8 99 1420**Rectangular Bin 6.6 L



REF **8 99 1421**Rectangular Bin 13.2 L


CHARACTERISTICS

6.6 / 13.2 LITRES

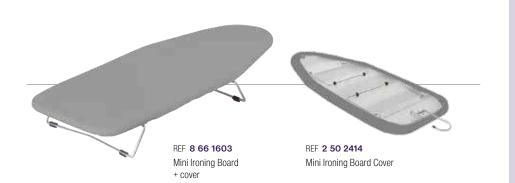
- Material: plastic
- Outer colour: Grey
- Scratch resistant and easy to clean 8 99 1420:
- Dim. : 235 (L) x 260 (H) x 162 (D) mm 8 99 1421:
- Dim. : 317 (L) x 270 (H) x 200 (D) mm

REF 8 99 1261

VELYSS STEAM IRON



MINI IRONING BOARD



PRODUCT ADVANTAGES

- Easy to use
- Easy to store
- Saves space

- Tray made of expanded zinc-coated metal - Unfolded dimensions: 800 (L) x 320 (D) x
- 2 small folding legs of zinc-coated metal
- Cotton cover with 6 mm foam lining
- Maximum resistance: 5 kg



VIVO IRONING SET







DURABLE



IRON SUPPORT TO MOUNT ON THE WALL OR ATTACH TO THE BOARD



SAVES SPACE WITH THE WALL SUPPORT



EASY TO STORE WITH ITS INTEGRATED HOOK

PRODUCT ADVANTAGES

- · Safe: irons shut off after 30 seconds in a horizontal position or 8 minutes in a vertical position
- Practical: 2.8 metre cord is easy to store thanks to the JVD Smart Wrap system
- Resistant: covers which can withstand temperatures in excess of 310°C

CHARACTERISTICS


VIVO II IRON

- 220-240 V 50-60 Hz 2000 W
- Anti-limescale and self-cleaning function
- Ceramic sole with a surface of 279.6 cm²
- Functions: steam and spray - Temperature range: 150-220°C
- 2 year warranty
- Weight: 1.1 kg
- Dim. : 111 x 300 x 150 mm

IRONING BOARD

- Designed to optimize space
- 4 adjustable heights, 4 anti-slip pads
- Auto locks when the board is folded
- Dark grey elasticated cover with fibre padding
- Frame and legs made of glossy black steel
- Board dimensions: 980 (L) x 340 (D) mm
- Folded dimensions: 340 (L) x 1230 (H) mm

VENUS IRONING SET





- REF 8 66 632 Ironing Board Silver
 - + cover

REF 2 50 1698

Venus Ironing Board



- REF 8 66 922

Venus II Iron 1200 W Dark Smoky Blue

+ REF 8 66 635

Premium Iron Wall Support

+ Board Wall Support



STURDY



PRACTICAL
IRON SUPPORT TO MOUNT ON THE
WALL OR ATTACH TO THE BOARD



SAVES SPACE

PRODUCT ADVANTAGES

- · Safe: auto shutoff irons
- 2.8 mPractical: 2.8 metre cord is easy to store thanks to the JVD Smart Wrap system
- · Resistant: covers which can withstand temperatures in excess of 310°C

CHARACTERISTICS

VENUS II IRON

- 220-240 V 50/60 Hz 1200 W
- Anti-limescale and self-cleaning function
- Teflon sole with a surface of 177.5 cm²
- Functions: steam and spray - Temperature range: 150-220°C
- 2 year warranty
- Weight: 0.87 kg
- Dimensions: 130 x 250 x 100 mm

IRONING BOARD

- Designed for hotel use
- 4 adjustable heights, 4 anti-slip pads
- Auto locks when the board is folded
- Silver elasticated cover with fibre padding
- Frame and legs made of glossy white steel
- Board dimensions: 968 (L) x 330 (D) mm
- Folded dimensions: 365 (L) x 1265 (H) mm



COMMON AREAS

COMMUNAL HAIR DRYERS

NEPTUNE MADE IN FRANCE





REF 8 22 1762 Neptune Hair Dryer Matte Black

+ REF 8 99 1804 Neptune Mirror





ADJUSTABLE HEIGHTOPTIMIZED TO ADAPT TO YOUNG
AND OLD ALIKE



ERGONOMICTHANKS TO ITS LIGHTING AND ITS ABILITY TO SPIN 180°!



EASY TO CLEANNO CLOGGING OF THE RAILS, BECAUSE ALL SURFACES ARE ACCESSIBLE

PRODUCT ADVANTAGES

- · Adjustable height
- 180° rotation
- Quiet (70 dB)
- Longevity (induction motor)
- · Corrosion resistant in chlorinated atmospheres
- · On/off button to simplify maintenance

CHARACTERISTICS

- Usage: intensive (induction motor)
- Noise level: 70 dB
- Anti-vandalism: IK10 ABS cover
- Rated power: 2000 W Power supply: 220-240 V 50 Hz
- CE Class II IP23
- 3 year warranty
- Dim. (support): 138 (L) x 1153 (H) x 148 (D) mm
- Dim. (hair dryer) 150 (L) x 348 (H) x 384 (D) mm

Scan me to play the video



ASHTRAYS



WALL-MOUNTED ASHTRAYS



REF 8 99 501 Wall-mounted Ashtray 1.5 I



31

REF **8 99 1170**

Wall-mounted Ashtray 3 L + Integrated 14 L Collector

REF 8 99 1452

Wall-mounted Ashtray Slim 3 L

+ REF 8 99 1451 Base and Stand for Slim Wall-mounted Ashtray 3 L



ANTI-VANDALISM KEY LOCKING SYSTEM



READY TO INSTALL MOUNTING KIT INCLUDED

PRODUCT ADVANTAGES

- · Designed for outdoor use
- Protected against the rain
- · Fast and easy to empty
- · Easy to clean smooth surface

CHARACTERISTICS

- Galvanized steel and epoxy exterior for better corrosion resistance
- UV-treated coating
- Grained texture to prevent scratching
- Inner container of galvanized steel
- Stubbing area made of stainless steel
- Key locking system
- Mounting kit included

Capacities and dimensions:

8 99 501:

- 1.5 L (150 butts with a 0.5 L container) - 150 (L) x 255 (H) x 60 (D) mm

8 99 502:

- 3 L (300 butts with a 0.5 L container)
- 191 (L) x 355 (H) x 60 (D) mm

- 3 L (900 butts) + collector: 14 L
- 300 (L) x 670 (H) x 140 (D) mm

8 99 1452:

- 3 L (900 butts)
- -100 (L) x 500 (H) x 64 (D) mm

8 99 1451:

- 250 (L) x 990 (H) x 200 (D) mm

TOTEM WALL-MOUNTED



REF 8 99 1002 Tubular Ashtray Mirror Stainless Steel 1.8 L



REF 8 99 1076 Tubular Ashtray Mirror Stainless Steel 1.7 L with Protective Roof



REF 8 99 1000 Tubular Ashtray Aluminium 3.4 L

REF 8 99 987

Tubular Ashtray

Aluminium 2.4 L



PRACTICAL EASY TO EMPTY

PRODUCT ADVANTAGES

- · Designed for protected outdoor use
- · Very attractive with a brushed or shiny finish
- · Fast and easy to install
- Fire resistant

CHARACTERISTICS

- Key locking system
- Wall mounting
- Mounting kit included

8 99 987, 8 99 1000:

- Brushed aluminium

8 99 1002 & 8 99 1076:

- Shiny stainless steel

Capacities and dimensions:

8 99 1002:

- Ashtray 1.8 L (540 butts)
- -76 (Ø) x 460 (H) mm

8 99 1076:

- Ashtray 1.7 L (510 butts)
- 76 (Ø) x 460 (H) mm

8 99 987:

- Ashtray 2.4 L (720 butts)
- 80 (Ø) x 480 (H) mm

8 99 1000:

- Ashtray 3.4 L (1020 butts)
- 80 (Ø) x 680 (H) mm

STANDING ASHTRAYS

ASHTRAYS WITH BINS



REF **8 99 615** Ashtray 2 L and Container 8 L

 REF 8 99 1062
 Ashtray 3 L and Container 29 L

REF 8 99 1082 Ashtray 4.7 L and Container 48 L



PRACTICAL
GALVANIZED INNER CONTAINER

PRODUCT ADVANTAGES

- · Designed for outdoor use
- Protected against bad weather
- · Fast and easy to empty

CHARACTERISTICS

- Material: galvanized steel (rust and corrosion resistant)
- UV-treated coating
- Inner container of zinc to make it easier to put out butts
- Stubbing area made of stainless steel
- Possibility of fixing to the ground
- Key locking system
- Ground fixing kit included
- Colour: Charcoal Grey

Capacities and dimensions:

8 99 1062:

- Ashtray 3 L (900 butts) + container 29 L
- -300 (L) x 990 (H) x 250 (D) mm

8 99 1082:

- Ashtray 4.7 L (1400 butts) + container 48 L
- 480 (L) x 990 (H) x 250 (D) mm

8 99 615:

- Ashtray 2 L (600 butts) + container 8 L
- -400 (L) x 1040 (H) x 260 (D) mm

TOTEM TUBULAR



PRODUCT ADVANTAGES

- Designed for outdoor use
- Very attractive with a brushed or shiny finish
- · Possibility of fixing to the ground

CHARACTERISTICS

- Ground fixing kit (screws and bolts) included
- Available with or without a protective roof

Colours and materials: 8 99 1001:

- Brushed aluminium

8 99 1079 & 8 99 1003:

- Shiny 304 stainless steel

Capacities and dimensions: 8 99 1001:

- 4.5 L (1,350 butts) / 80 (Ø) x 900 (H) mm

8 99 1079:

-1.4 L (320 butts) / 76 (Ø) x 920 (H) mm

8 99 1003:

-1.1 L (330 butts) / 76 (Ø) x 920 (H) mm



BINS LARGE CAPACITY

HALF-MOON WALL-MOUNTED BIN

REF **8 99 1418** Half-moon Wall-mounted Bin 20 L Black

REF **8 99 1419** Half-moon Wall-mounted Bin 40 L Black

20 / 40 LITRES

PRODUCT ADVANTAGES

- · Easy to mount
- · Easy to empty
- · Non-cutting edge
- Wall mount included

CHARACTERISTICS

- Material: painted epoxy steel
- Choice of 2 colours: Black or White
- Dim. (20 L): 350 (L) x 190 (D) x 495 (H) mm
- Dim. (40 L): 400 (L) x 210 (D) x 660 (H) mm

PUSH BIN



- REF **8 99 539**Push Bin 40 L Mirror Stainless Steel

REF **8 99 538**Push Bin 40 L Black



PRACTICAL
GALVANIZED INNER
CONTAINER WITH HANDLE
(INCLUDED)

40 LITRES

PRODUCT ADVANTAGES

- Opens and automatically closes with a reinforced push door of polished stainless steel
- Rubber ring at the base to protect against scratching the floor and detergents

CHARACTERISTICS

- Suitable for use indoors and in protected outdoor locations
- Inner container of galvanized metal fitted with a handle
- Capacity: 40 L
- Colour: Black or Mirror Stainless Steel
- Dim. : 345 (Ø) x 785 (H) mm

OPEN DOME BIN



REF **8 99 1426** Open Dome Bin 40 L Stainless Steel

40 LITRES

PRODUCT ADVANTAGES

 Rubber protection at the base to prevent scratches

CHARACTERISTICS

- Material: outer bin of brushed stainless steel;
- Inner container of galvanized steel
- Removable open dome lid
- Dim. : 350 (Ø) x 785 (H) mm

RECYCLING BIN



REF **8 99 1080** Sorting Bin 40 L Black Epoxy

REF **8 99 1005** Sorting Bin 40 L Brushed Stainless Steel



REF **8 99 1081** Sorting Bin 60 L Brushed Stainless Steel

REF **8 99 1004** Sorting Bin 60 L Black

40 LITRES OR 60 LITRES

PRODUCT ADVANTAGES

- Compact sorting solution (offices and bedrooms)
- 3 removable compartments of galvanized steel
- Easy to empty
- Stickers included

- Material: painted metal or stainless steel
- Colours: Black Epoxy or Brushed Stainless Steel
- Dim. 40 L: 335 (Ø) x 470 (H) mm
- 2 compartments of 10 L each + 1 of 20 L
- Dim. 60 L: 355 (Ø) x 670 (H) mm
- 2 compartments of 15 L each + 1 of 30 L

COLLECTIONS

JVD offers a broad selection of equipment, lines and colours to adapt to your environment and make it unique. Thanks to our mastery of product design to production, JVD is the only manufacturer able to offer matching sets ranging from hand dryers to toilet roll dispensers by way of soap dispensers.

BLACK COLLECTION

Black has the virtue of endowing an object with a more qualitative value. Whatever the ambiance of the place, black products can fit in easily (and can be either discreet or highly visible). The matte aspect amplifies the qualitative side of the product and makes the solution less dirty and more scratch resistant. Ever in pursuit of solutions which can minimize our environmental impact, the black color has given us the opportunity to use recycled plastic.




METAL COLLECTION

The use of stainless steel and simple lines for this collection gives it a robust appearance.

Conversely, the opening for a more carefully worked view of the levels adds a touch of refinement to the design. The final solution is a perfect match for heavy traffic locations.

YALISS COLLECTION

The more pronounced character of the Yaliss collection seeks to give your washrooms a new image between gentleness and liveliness. The products provide new responses to broader requirements: larger capacities, universal or removable cores and improved hygiene, whilst retaining all the qualities of the Cleanline collection (ease of use, personalization, etc.). To date, this is the most complete collection for fitting out your washrooms.









CLEANLINE METAL GREY COLLECTION

The metallic finish is essential, classic and highly valued. This collection personalizes and enhances any place where it is installed. It's truly the finishing touch! Rarely discreet, the use of light and sheen serves to underscore the careful design of the products.



CLEANLINE WHITE COLLECTION

The Cleanline collection was designed to be both classic and timeless. Its rounded shapes and straight sides allow it to fit seamlessly and discreetly into any type of washroom. Its bevelled edges endow it with modernity and character. Its charcoal grey base seems to lighten up the volume. The collection's success hinges on the possibility of personalizing the appliances with our clients' logos, as well as their simplicity and practicality.



KIDS COLLECTION

The purpose of our Kids range is to help children to learn the basics of hygiene from a very young age. By making the experience of washing and drying their hands more enjoyable, JVD provides a comprehensive solution, suitable for environments visited by children. Thanks to our powerful yet quiet hand dryers, JVD also helps to keep washrooms clean, with no wet paper roll on the floor and no clogged pipes. By limiting their use of paper products, kids can also participate in the creation of a greener, more sustainable future by reducing the carbon footprint associated with using paper.










- 1 5* Zahara Beach and Spa, **Spain**
- 2 4* AC Bella Sky Copenhagen, Denmark
 3 5* Sofitel City Center, Singapore
 4 5* Le Cheval Blanc, St-Barthélemy

- 5 5* Andaz Delhi by Hyatt, India
- 6 4* Maisons du Monde & Suites, Nantes France
- 7 4* Dream Castle, Disneyland Paris, France



SOME OF OUR CLIENTS AROUND THE WORLD









Because we respect the environment, JVD prints this catalogue using plant-based inks on eco-friendly paper from sustainably managed forests. JVD invites our partners and clients to send us your email address so we can transmit this information to you directly in electronic form.

Non-binding document. JVD reserves the right to modify our products' characteristics without notice. French business registration no.:RCS 330 927 476. Production: Liner Communication - Nantes - Printing: Imprimerie Vincent - Photos: Vue d'Ouest - Yves Blond - Jean-Claude Leveau - Eleven DR. Photos shot at the hotels Radisson Blu, Okko, Maisons du Monde Suites & Hôtel and in a Porcelanosa showroom.

Illustrations created by artist Aurélie de la Pontais.

JVD SAS

3 rue des Brèches 44406 Rezé Cedex, France www.jvd.fr

France Sales Department

Tel. + 33(0)2 44 76 51 56 Fax +33 (0)2 40 75 01 23 jvdhotelleriefrance@jvd.fr

Export Sales Department

Tel. +33 (0)2 40 75 99 76/77 Fax +33 (0)2 40 75 56 70/76 jvdexport@jvd.fr

Customer Service

Tel. + 33(0)2 40 75 96 30 sav@jvd.fr

JVD Asia

56 Loyang Way #06-04 - Loyang Enterprise Building -Singapore 508775 Tel. +65 6214 8550 Fax +65 6542 7533 www.jvd.com.sg

JVD España

Calle Juan de Herrera 14, Elche Parque Industrial 03203 Elche, Alicante, Spain Tel. +34 965 677 777 Fax +34 965 663 721 www.jvd.es

JVD Americas

Conjunto Quadrum, Acceso III, No. 16A, Int. 15A Qro. Parque Industrial Benito Juaréz C.P. 76120 Santiago de Querétaro, Mexico Tel. +52 442 161 2595 www.jvd.mx



THE FRENCH TOUCH